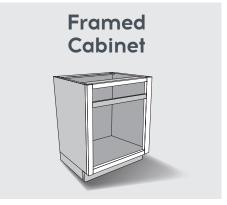
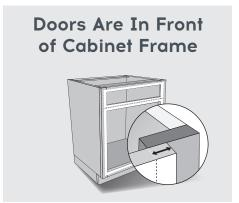


# Ordering Guidelines

### You have these conditions:









# Determine your door & drawer front sizes:

- **1.** Download our helpful form to record your information the same way our website will ask for it. <u>Measurement Form</u>
- **2. Calculate your hinge overlay** using the formula on the right to determine if it's one of the Available Hinge Overlays.

### If your hinge overlay is any of the Available Hinge Overlays:

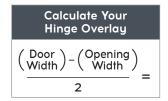
• Measure your <u>existing doors</u> and drawer fronts to the closest 1/16" (O.0625"). Measure width first, then height.

If your hinge overlay is not any of the Available Hinge Overlays, we suggest you use a 1/2" overlay on your replacement doors:

- Measure your <u>cabinet opening</u> to the closest 1/16" (O.O625").
- Add 1" to the cabinet opening width and to the opening height.

Write the dimensions and quantities you need on the measurement form.

**3.** Double check that you haven't missed a part. The number of parts on the form should match the number of doors and drawers you need.



Available Hinge Overlays	
1/2"	0.5"
3/4"	O.75"
1"	1.00"
1-1-4"	1.25"
1-3/8"	1.375"

# What to order:

- 1. Order hinges based on your hinge calculation.
- 2. Order doors and drawer fronts with the dimensions determined above.

We're here to make it easy. Call: 844-4-THE-KIT | customerservice@Qwikkit.com

© 2023 Qwikkit 2.2